Synchronization of Kuramoto oscillators in a bidirectional frequency-dependent tree network

Matin Jafarian, Xinlei Yi, Mohammad Pirani, Henrik Sandberg, Karl Henrik Johansson

Abstract— This paper studies the synchronization of a finite number of Kuramoto oscillators in a frequency-dependent bidirectional tree network. We assume that the coupling strength of each link in each direction is equal to the product of a common coefficient and the exogenous frequency of its corresponding source oscillator. We derive a sufficient condition for the common coupling strength in order to guarantee frequency synchronization in tree networks. Moreover, we discuss the dependency of the obtained bound on both the graph structure and the way that exogenous frequencies are distributed. Further, we present an application of the obtained result by means of an event-triggered algorithm for achieving frequency synchronization in a star network assuming that the common coupling coefficient is given.

I. INTRODUCTION

Oscillation is the fundamental function behind the operation of many complex networks, including biological and neural networks [17], [20]. The well-celebrated Kuramoto oscillator [13] has been a paradigm for studying interconnected oscillators. Kuramoto oscillator has been originally designed to study the synchronization of coupled oscillators in chemical networks, and it has been widely used in other disciplines including synchronization in brain networks [3].

From a technical point of view, synchronization of Kuramoto oscillators have been widely studied in the literature. The main results have focused on the original model of Kuramoto in a complete graph [21] where bounds on the critical coupling are derived [2], [5] to provide sufficient and necessary conditions for frequency synchronization. Other relevant problems have also been studied, for example synchronization of oscillators over general connected graphs [9], synchronization with time-varying exogenous frequencies [7], and cluster synchronization of Kuramoto oscillators in a connected, weighted and undirected graphs [6].

Main contributions: This paper considers frequency synchronization of Kuramoto oscillators in a bidirectional frequencydependent tree network. We are motivated by the interest behind studying synchronization between different areas of a complex brain-like network. Our choice of studying tree networks is encouraged by observations that large-scale inter-areal connectivity in the brain can be approximated as a tree network [19]. The idea of frequency-dependent coupling stems from the evidence of frequency-dependent synaptic coupling between neurons e.g. [14]. In this paper, we are confined within the mathematical framework and graph theory to represent our model without a direct usage of terminologies from the domain of neuroscience.

We consider a tree graph and assume that each link (edge) of the graph is bidirectional and its weight in each direction depends on a common coupling term as well as the exogenous frequency of the oscillator at its source node [22]. While the oscillators' exogenous frequencies are different from each other, there is a common coupling coefficient which affects all links equally. In other words, each oscillator is connected to its neighbors with $\kappa \omega_i$, where κ denotes the common stiffness and ω_i varies for each oscillator. We derive a sufficient condition on the bound of κ such that the network achieves frequency synchronization. We show and discuss the dependency of the obtained bound on the exogenous frequencies as well as graph structure.

Compared with [22] where star graphs with identical leaf frequencies are considered, we consider a general class of tree graphs where nodal exogenous frequencies are different from each other and also use different analytical tools from control theory. Compared to the previous work, e.g. [2], [9], [5], [6], [7], we are considering a frequency-dependent dynamics for Kuramoto oscillators which has not been considered before. Moreover, we study synchronization in a tree graph (a non-complete graph) and derive a condition on the coupling bound which depends on the exogenous frequencies and the graph structure.

In addition to studying frequency synchronization, we present an event-based algorithm for synchronization in star networks, which is a special case of a tree network, assuming a specified κ which may not necessarily satisfy the sufficient condition for synchronization. Compared with [16], we consider a different underlying dynamics for the oscillatory network and design a different algorithm.

This paper is organized as follows. Section II presents preliminaries and problem formulation. Section III gives a sufficient condition for the common coupling strength in order to achieve frequency synchronization. An event-triggered algorithm for synchronization in a star network is presented and analyzed in Section IV. Section V presents simulation results and Section VI concludes the paper¹.

II. PRELIMINARIES AND PROBLEM FORMULATION

For a connected undirected graph $G(\mathcal{V}, \mathcal{E})$, the node-set \mathcal{V} corresponds to n nodes and the edge-set $\mathcal{E} \subset \mathcal{V} \times \mathcal{V}$ corresponds to m edges. The incidence matrix $B_{n \times m}$ associated

This work was supported by the Knut and Alice Wallenberg Foundation, the Swedish Strategic Research Foundation and the Swedish Research Council. The authors are with the Automatic Control Department, School of Electrical Engineering and Computer Science, KTH Royal Institute of Technology, Stockholm, Sweden. Email: matinj@kth.se, xinleiy@kth.se, pirani@kth.se, hsan@kth.se, kallej@kth.se.

¹The extended proofs are provided in https://arxiv.org/abs/1809.06331

to $G(\mathcal{V}, \mathcal{E})$ describes which nodes are coupled by an edge. Each element of B is defined as follows

$$b_{i\ell} = \begin{cases} +1 & \text{if node } i \text{ is at the positive end of edge } \ell \\ -1 & \text{if node } i \text{ is at the negative end of edge } \ell \\ 0 & \text{otherwise,} \end{cases}$$

where the labeling of the nodes can be done in an arbitrary fashion. The matrix $L = BB^T$ is called the graph Laplacian and $L_g = B^T B$ is the edge-Laplacian. If the underlying graph is connected, the eigenvalues of the Laplacian matrix are ordered as $0 = \lambda_1(L) < \lambda_2(L) \leq ... \leq \lambda_n(L)$, where $\lambda_2(L)$ is called the *algebraic connectivity* of the network. If the undirected graph is a tree, all eigenvalues of L_g (which are n-1 eigenvalues) are equal to the nonzero eigenvalues of L [15]. In this paper, we consider trees which are a subclass of connected graphs without cycles, i.e., any two nodes are connected by exactly one unique path. The edge Laplacian of a tree graph is invertible [15].

Definition 1 A subset $S \subset \mathbb{R}^n$ is said to be forward invariant with respect to the differential equation $\dot{x} = f(x)$ provided that each solution $x(\cdot)$ with $x(0) \in S$ has the property that $x(t) \in S$ for all positive t in the domain of definition of $x(\cdot)$ [18].

Notation

Symbol $\mathbf{1}_n$ is a *n*-dimensional vector and $\mathbf{1}_{m \times m}$ represents a $m \times m$ matrix whose elements are all equal to 1. The notation $x_{i,j}$ is equivalently used for $x_i - x_j$. The notation $\theta_{i,k}$ indicates that the node *i* of graph *G* is connected to the edge *k*. The minimum eigenvalue of the positive definite matrix *M* is denoted by $\lambda_1(M)$.

A. Problem formulation

Consider n oscillators communicating over a connected and bidirectional graph. The original Kuramoto model follows

$$\dot{\theta_i} = \omega_i - \kappa \sum_{j \in \mathcal{N}_i} \sin(\theta_i - \theta_j), \tag{1}$$

where $\theta_i \in \mathbb{R}$, $\omega_i > 0$ are the phases and exogenous frequencies of oscillator *i*, and \mathcal{N}_i denotes the set of neighboring nodes of node *i*. The parameter $\kappa > 0, \kappa \in \mathbb{R}$ is the constant coefficient of the coupling strength of all links of the graph. We now continue with a different model where the dynamics of each node follows [22]

$$\dot{\theta}_i = \omega_i - \kappa \omega_i \sum_{j \in \mathcal{N}_i} \sin(\theta_i - \theta_j).$$
 (2)

This model can be interpreted as a bidirectional communication where the weights of coupling of each edge at each direction depends on the frequency of the source node. This makes the interaction topology a directed and weighted graph. The model of the network in compact form is

$$\dot{\boldsymbol{\theta}} = \boldsymbol{\omega} (\mathbf{1}_n - \kappa B \sin(B^T \boldsymbol{\theta})), \qquad (3)$$

where $\boldsymbol{\omega} \triangleq \operatorname{diag}(\omega_1, \omega_2, ..., \omega_n)$ is a diagonal matrix such that $\omega_i > 0$ represents the exogenous frequency of node *i*,

 $\boldsymbol{\theta} \triangleq [\theta_1, \theta_2, ..., \theta_n]^T$, and sin function acts element-wise. As presented in [5], the notions of synchronization include

- phase cohesiveness, *i.e.*, $|\theta_i \theta_j| \le \eta$,
- phase-synchronization, *i.e.*, $\theta_i = \theta_j, \forall i, j$,
- frequency synchronization, *i.e.*, $\dot{\theta}_i = \dot{\theta}_j, \forall i, j$.

This paper first characterizes the sufficient condition for the coupling strength such that for $\kappa > \Delta$, the phase cohesiveness and frequency synchronization are achieved provided that the initial relative phases are within a prescribed bound. Second, we present an event-triggered mechanism to achieve frequency synchronization in a star network.

III. THE COUPLING STRENGTH

This section studies a sufficient condition for the coupling strength κ to guarantee phase-cohesiveness and frequency synchronization for the network presented by (3).

Assumption 1 The communication topology for the network with node dynamics in (2) is a tree.

Assumption 2 The initial relative phase $\theta_i(0) - \theta_j(0) \in [-\eta, \eta], j \in \mathcal{N}_i$, where $\eta > 0, \eta = \frac{\pi}{2} - \varepsilon$ for some $\varepsilon > 0$.

Assumption 3 All exogenous frequencies ω_i are strictly positive, i.e., $\omega_i \ge \zeta > 0$.

Since we are interested in frequency synchronization, *i.e.* $\dot{\theta}_i = \dot{\theta}_j$, and $|\theta_i - \theta_j| \leq \eta$, let us first write the compact relative phase dynamics, $B^T \dot{\theta}$, by multiplying (3) with B^T as follows

$$B^{T}\dot{\boldsymbol{\theta}} = B^{T}\boldsymbol{\omega}\mathbf{1}_{n} - \kappa \ B^{T}\boldsymbol{\omega}B\sin(B^{T}\boldsymbol{\theta}).$$
(4)

Lemma 1 Under Assumptions 1 and 3, the matrix $B^T \omega B$ is positive definite and its smallest eigenvalue is positive, i.e., $\lambda_1(B^T \omega B) > 0$.

Proof: Consider $x^T B^T \omega Bx$, $x \in \mathbb{R}^n$ and define y = Bx. We have,

$$x^T B^T \boldsymbol{\omega} B x = y^T \boldsymbol{\omega} y.$$

Since $\boldsymbol{\omega} > 0$, $y^T \boldsymbol{\omega} y \ge \boldsymbol{\omega}_{\min} y^T y$. Thus,

$$x^T B^T \boldsymbol{\omega} B x \ge \omega_{\min} y^T y \ge 0.$$

Now $y^T y = 0$ if and only if y = 0. If we show that y = 0 implies x = 0, then $B^T \omega B > 0$. We argue as follows. Assume that y = Bx = 0. Then, $B^T Bx = 0$. Since for a tree graph, $B^T B$ is invertible, we conclude that x = 0 which ends the proof.

Recall Assumption 2 and for a given $\varepsilon > 0$ define

$$S = \{ \boldsymbol{\theta} \in \mathbb{R}^n : |\theta_i - \theta_j| \le \eta, \eta = \frac{\pi}{2} - \varepsilon, \forall (i, j) \in \mathcal{E} \}.$$
(5)

In addition, take $V(\theta) = 2\sin^T(\frac{B^T\theta}{2})\sin(\frac{B^T\theta}{2})$ and define

$$S' = \{ \boldsymbol{\theta} \in \mathbb{R}^n : V(\boldsymbol{\theta}) \le c(\varepsilon) \}$$
(6)

such that $S' \subset S$ is the largest level set of $V(\theta)$ that fits in S. Notice that $c(\varepsilon) > 0 \in \mathbb{R}$ is defined for the given ε .

Proposition 1 For the relative angle dynamics in (4) under Assumptions 1-3, consider the set S' in (6) and the set S in (5). Then $S' \subset S$ is forward invariant for system (4) provided that

$$\kappa \ge \frac{|\Delta_{\max}^{\omega}|}{\lambda_1(B^T \boldsymbol{\omega} B) \cos(\varepsilon)},\tag{7}$$

with $\Delta_{\max}^{\omega} = \max_{(i,j) \in \mathcal{E}} |\omega_i - \omega_j|$ holds.

Proof: [Proof sketch] Consider $V = 2\sin^T(\frac{B^T\theta}{2})\sin(\frac{B^T\theta}{2})$ as the Lyapunov function and define S' as in (6). We obtain

$$\dot{V} = \sin^T (B^T \boldsymbol{\theta}) B^T \boldsymbol{\omega} \mathbf{1}_n - \kappa \sin^T (B^T \boldsymbol{\theta}) B^T \boldsymbol{\omega} B \sin(B^T \boldsymbol{\theta}).$$
(8)

Notice that $B^T \boldsymbol{\omega} \mathbf{1}_n \leq \Delta_{\max}^{\boldsymbol{\omega}} \mathbf{1}_m$ where $\Delta_{\max}^{\boldsymbol{\omega}}$ denotes the maximum of $|\omega_i - \omega_j|$ and m = n - 1 is the number of edges of a tree graph. Define $y = \sin(B^T \boldsymbol{\theta})$. Simplifying (8), we obtain

$$\dot{V} \le \sum_{k=1}^{m} -((\alpha |y_k| - \beta)^2 - \beta^2),$$
 (9)

where $\alpha = \sqrt{\kappa \lambda_1(B^T \omega B)}$, $\beta = \frac{\Delta_{\max}^{\omega}}{2\sqrt{\kappa \lambda_1(B^T \omega B)}}$, and $|y_k| = |\sin(\theta_{i,k} - \theta_{j,k})|$. Define $\dot{V}_k = -((\alpha |y_k| - \beta)^2 - \beta^2)$. Thus, $\dot{V}_k \leq 0$ holds if $|y_k| = 0$ or

$$|y_k| = |\sin(\theta_{i,k} - \theta_{j,k})| > \frac{2\beta}{\alpha}, \beta > 0, \alpha > 0,$$
 (10)

that is $\kappa \geq \frac{|\Delta_{\max}^{\omega}|}{\lambda_1(B^T\omega B)|\sin(\theta_{i,k}-\theta_{j,k})|}$. Since $|\sin(\theta_{i,k}-\theta_{j,k})|$ can be very small then there is a region where $\dot{V}_k > 0$. Hence, if $\kappa \geq \frac{|\Delta_{\max}^{\omega}|}{\lambda_1(B^T\omega B)|\sin\gamma|}$, \dot{V}_k will be negative on the set $\gamma < |\theta_{i,j}| < \frac{\pi}{2}$. Now, if we take $\gamma = \frac{\pi}{2} - \varepsilon$, the bound in (7) is obtained.

For a tree graph, the symmetric matrix $A = B^T \omega B$, which is in the form of a weighted edge Laplacian, has the following structure

$$|A_{m \times m}| = \begin{bmatrix} |\omega_{i,1} + \omega_{j,1}| & |\omega_{\ell}^{1,2}| & \dots & |\omega_{\ell}^{1,m}| \\ \vdots & \vdots & \vdots & \vdots \\ |\omega_{\ell}^{m,1}| & |\omega_{\ell}^{m,2}| & \dots & |\omega_{i,m} + \omega_{j,m}| \end{bmatrix},$$
(11)

where $\omega_{i,k}$, $\omega_{\ell}^{k,p}$ denote the frequency of node *i* connected to the link *k* and the frequency of the shared node ℓ of two links *k*, and *p*, respectively. The following proposition provides bounds on $\lambda_1(B^T \omega B)$ based on the network topology and exogenous frequencies which can be used in (7).

Proposition 2 The minimum eigenvalue of $B^T \omega B$, $\lambda_1(B^T \omega B)$, for a tree structure is lower bounded by

$$\max\left\{\underbrace{\omega_{\min}\lambda_{2}(BB^{T})}_{(i)}, \underbrace{\min_{k \in \mathcal{E}} \{(2-d_{i})\omega_{i,k} + (2-d_{j})\omega_{j,k}\}}_{(ii)}\right\}$$
$$\leq \lambda_{1}(B^{T}\omega B) \leq \min_{k \in \mathcal{E}} \{\omega_{i,k} + \omega_{j,k}\},$$
(12)

where d_i is the degree of node *i* of the underlying graph.

Proof: [Proof sketch] We have $B^T \omega B > \omega_{\min} B^T B$. Since for a tree graph $B^T B$ is invertible [15], we have $B^T B > \lambda_2(L) I_n$ which gives bound (i). The bound (ii) is obtained as a lower bound on the smallest singular value of a general symmetric matrix in [12] for $A = B^T \omega B$ defined in (11). The upper bound comes from the Rayleigh quotient inequality [8].

A comparison between the tightness of the bounds proposed in (12) is discussed in Section III-A.

Proposition 3 Under Assumptions 1-3, the network in (4) achieves frequency synchronization, *i.e.* $\dot{\theta}_i = \dot{\theta}_j, \forall i, j \in \mathcal{V}$ if the condition on κ in (7) holds.

Proof: [Proof sketch] Consider (4). Define $z = B^T \dot{\theta}$. We obtain $\dot{z} = -\kappa A W^{\cos \theta} z$, where $A = B^T \omega B$ and $W^{\cos \theta}$ is a diagonal matrix with diagonal elements equal to $\cos(\theta_{i,k} - \theta_{j,k})$ where $k \in \{1, \ldots, m\}$ denotes the index of edge k of the graph. Consider the Lyapunov function $V = z^T A^{-1} z$. Calculating \dot{V} , we obtain $\dot{V} \leq -\kappa \sin(\varepsilon) z^T z$ which ends the proof.

Remark 1 Notice that if $\boldsymbol{\omega} = \omega I_m, \boldsymbol{\omega} \in (0, +\infty)$, then both the phase and frequency synchronization will be achieved $\forall \kappa > 0$ [9]. This case is identical with the original Kuramoto model (as in (1)) with identical frequencies.

A. Examples: Effects of the graph structure, size and distrubution of exogenous frequencies on the sufficient κ

This section first presents some examples to show that not only the magnitudes of exogenous frequencies affect the sufficient bound of κ but also the way that these frequencies are distributed. Moreover, we provide some examples to compare the tightness of the bounds proposed in (12) with respect to the graph structure and size.

Example 1 (Effects of the distribution of exogenous frequencies): We provide some examples to show that not only the magnitude of $|\Delta_{\max}^{\omega}|$ affects κ but also the way that the exogenous frequencies are distributed. We consider the effect of changing a single exogenous frequency ω_i on $\lambda_1(B^T \omega B)$ and consequently on (7). Suppose that the frequencies of all nodes are 10, except one which is 1. We want to assign this frequency $\omega = 1$ to one of the nodes in the network such that the resulting eigenvalue $\lambda_1(B^T \omega B)$ is maximized. For the case of a star graph, if we place it in the center (hub), $\lambda_1(B^T \omega B) = 10$ is obtained and if we put it on one of the leaves, it gives $\lambda_1(B^T \omega B) = 2.16$. For the graph shown in Fig. 1-b, which consists of two stars with the same size connected via a single edge, due to the symmetry there are two possibilities; either $\omega_1 = 1$ or $\omega_8 = 1$. For the former case, $\lambda_1(B^T \boldsymbol{\omega} B) = 2.67$ is obtained, while the latter case gives $\lambda_1(B^T \omega B) = 1.54$. For the line graph shown in Fig. 1-c, the largest value for $\lambda_1(B^T \boldsymbol{\omega} B)$ takes place when we assign $\omega_4 = 1$, which gives $\lambda_1(B^T \omega B) = 1.98$ and it decreases by going from the center of the line to one the ends which gives $\lambda_1(B^T \omega B) = 0.86$.

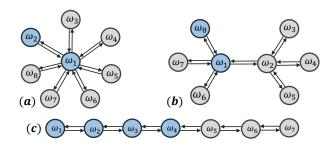


Fig. 1. Different locations of the vulnerable node in three specific graphs.

We observe that in the above examples the optimal place of the vulnerable node should be one of the well-known centralities. Notice that the values of λ_1 in these examples are reported based on the exactly calculated $\lambda_1(B^T \omega B)$ for the given graphs. Using the estimated value of λ_1 in (12) leads to a similar conclusion. For example, for the star graph in Fig. 1-a, the bound in (12) gives $5 \le \lambda_1 \le 11$ if $\omega_1 = 1$ and $1 \le \lambda_1 \le 11$ if the exogenous frequency of one of leaves is equal to one.

Example 2 (Comparing bounds in (12) and the effect of network size and structure): For the graph shown in Fig. 2a the lower bound (i) gives 1, while bound (ii) is 99. Hence, bound (ii) is tighter. If we keep increasing the number of leaves up to 100, the lower bound (ii) is still tighter than (i) (for Fig. 2-b, (i) gives 1 and (ii) gives 2). For graph Fig. 2-c, bound (i) gives 1 and bound (ii) gives -49. Hence, depending on the network structure, either of the two lower bounds become tighter.

We should note that the largest algebraic connectivity among all trees belongs to star graphs, which is 1. For most of the tree structures, $\lambda_2(L)$ scales with the size of the network, e.g., line graphs. Fig. 2-d shows the role of network size on the scaling of bound (i). In this example bound (ii) gives zero. The graph topology is a line graph and we know that for these graphs $\lambda_2(L) = 1 - \cos(\frac{\pi}{n})$ [1]. Thus, bound (i) gives $\omega_{\min} \left(1 - \cos(\frac{\pi}{n})\right)$ which bigger than zero, although it goes to zero as the network size grows.

IV. APPLICATION: AN EVENT-BASED ALGORITHM FOR FREQUENCY SYNCHRONIZATION IN A STAR NETWORK

In this section, we present an application of using the sufficient coupling strength obtained in Proposition 1 by means of a centralized event-based algorithm (e.g. [4]) for synchronization in a star network. Following the previous section, we are interested in frequency synchronization and phase-cohesiveness, *i.e.* $|\theta_j - \theta_i| < \eta$ and $\dot{\theta}_i = \dot{\theta}_j$. To this purpose, we assume that the coupling stiffness κ is given. Hence, to derive the network towards frequency synchronization, we manipulate ω_i using the results of the previous section such that for **each** edge $|\theta_i - \theta_j| < \eta$ $(\eta = \frac{\pi}{2} - \varepsilon, \varepsilon > 0)$ is enforced. Consider a star graph (see Fig. 1-a) with the node dynamics as follows

$$\theta_h = \omega_h (1 - \kappa \sum_i \sin(\theta_h - \theta_i)),$$

$$\dot{\theta}_i = (\omega_i + \alpha_i)(1 + \kappa \sin(\theta_h - \theta_i)),$$
(13)

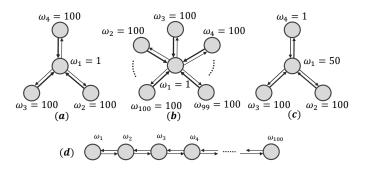


Fig. 2. Examples which show the tightness of bounds proposed in (12) and the role of the network scaling and structure on each lower bound.

where the central node of the star is called *hub*, denoted by θ_h , and other nodes are called *leaf*, denoted by θ_i . The problem is how to design α_i in order to achieve our goal. One approach could be based on designing an α controller to continuouesly regulate ω_i , e.g. [11]. In this paper, however, we are interested in an event-based approach which does not require updating the control action for all times.

Assumption 4 We assume that

- the exogenous frequencies ω_j with j ∈ {h, i} are slow enough to be estimated as constant for a large enough period of time,
- 2) relative phases and their derivatives, *i.e.*, $\theta_i \theta_h$ and $\dot{\theta}_i \dot{\theta}_h$, are known to the hub.

Under the above assumption, we design a centralized event-triggered algorithm such that the hub updates $\boldsymbol{\alpha} = (\alpha_2, \ldots, \alpha_n)^T$ for achieving frequency synchronization. For system (13), we define a set of triggering times $t_h^0, t_h^1, t_h^2, \ldots$ at which the vector $\boldsymbol{\alpha}$ gets updated, such that $\boldsymbol{\alpha}(t) = \boldsymbol{\alpha}(t_h^k), t \in [t_h^k, t_h^{k+1})$.

Before presenting the algorithm, we first define the events (E_1, E_2) and the required calculations for updating α .

Event E_1^i is activated if the relative phase of nodes i and h is larger than a prescribed limit. In this case, the leaf exofrequency will be updated by adjusting α_i while the hub exo-frequency is kept unchanged. Event E_1 is activated if there exists one edge which meets the triggering condition. Hence, $E_1 = \bigcup_{i=2}^{n} E_1^i$, where E_1^i denotes event E_1 for node *i*. Besides event E_1 , event E_2 is designed to update the triggering condition of each edge in order to avoid chattering of E_1^i [10] (see Remark 2). We write $E_2 = \bigcup_{i=2}^{n} E_2^i$.

Event E_1 (Update of α_i): $\exists i \in \{2, ..., n\}$ s.t. $|\theta_h - \theta_i| > \eta$, with $\eta = \frac{\pi}{2} - \varepsilon > 0$. Let α_i denote $\alpha_i(t_h^k)$ and α_i^+ denote $\alpha_i(t_h^{k+1})$ for node *i*.

The update of α_i (*i.e.*, α_i^+) should guarantee that the link h, i is contributing to the decrease of the overall Lyapunov function of the system (see the proof of Proposition 1). Hence, the sufficient condition on κ should locally hold. Considering (7), α_i^+ should locally guarantee that

$$\kappa > \frac{|\omega_h - (\omega_i + \alpha_i^+)|}{\lambda_1(B^T \boldsymbol{\omega} B) \cos(2\varepsilon)}.$$

In the above, considering $\cos(2\varepsilon)$ guarantees that \dot{V} will be locally negative for $\theta_{h,i} > \frac{\pi}{2} - 2\varepsilon$, and thus it will negative for $\theta_{h,i} > \eta, \ \eta = \frac{\pi}{2} - \varepsilon.$ To locally estimate $\lambda_1(B^T \boldsymbol{\omega} B)$, which is required for updating α_i , we use the estimation based on $\omega_{\min}\lambda_2(BB^T)$ (see (12)). Define $\omega_{\min}^L = \min\{\omega_h, \omega^*\},\$ where ω_{\min}^{L} denotes the local estimation of ω_{\min} and ω^{*} is the desired value for $\omega_i + \alpha_i^+$. Since ω^* is a design choice, we opt for the case where $\omega^* > \omega_h$ (motivated by the examples in Section III-A). Notice that for a star graph $\lambda_2(BB^T) = 1$. Hence, from (7), $\kappa > \frac{\omega^* - \omega_h}{\omega_h \cos(2\varepsilon)}$ should hold. The hub then calculates

$$\omega^* = \omega_h (1 + \Delta \cos(2\varepsilon)), \tag{14}$$

and updates

$$\alpha_i^+ = \omega^* - (\omega_i + \alpha_i). \tag{15}$$

Notice that in calculation of ω^* , it is assumed that ω_h is known to the hub. In fact, the structure of the star graph together with Assumption 4-2 allow the hub to calculate both ω_h and ω_i by using the first and second derivatives of $\theta_h - \theta_i$. Now, we present our event-triggered algorithm as follows.

Consider Assumption 4. Let $t_0 \ge 0$ denote the initial time and $\{t_h^k\}_{k=1}^{\infty}$ denote the triggering times of the hub determined by E1 or E2 (see Remark 2). Algorithm 1:

- 1: Choose $\eta > 0$, $\varepsilon > 0$. Initialize $\alpha_i = 0$, $t_h^0 = t_0, k = 0$. 2: From time $s = t_h^k$, the hub continuously senses $\theta_h \theta_i$ to detect $E = E_1 \bigcup E_2$, where $E_1 = \bigcup_{i=2}^n E_1^i$ and $E_2 =$ $\bigcup_{i=1}^{n} E_{2}^{i}, \text{ such that } \tau = \inf\{r \ge s : \exists i \text{ s.t. } E_{1}^{i} \text{ or } E_{2}^{i}\},$ where E_1^i implies { $\exists i, |\theta_h - \theta_i| > \eta$ } and E_2^i implies $\{ \exists i, |\theta_h - \theta_i| < \eta - \varepsilon \}.$
- 3: If E, the hub determines $t_h^{k+1} = \tau$, and for every i which meets E_1^i , the hub updates α_i based on (15) and replaces the definition of E_1^i with E_2^i . Also, for every jwhich meets E_2^j , the hub replaces the definition of E_2^j with E_1^{j} . The hub goes back to Step 3.

Remark 2 [Avoiding chattering] After triggering E_1^i , the same event can be immediately triggered since there will be a Δt till the condition of event E_1^i is violated. To prevent this behavior, event E_2^i is introduced. In fact, E_2^i will temporarily replace E_1^i and thus will avoid chattering of this event. Notice that although it is possible that two different edges trigger an event at the same time (for example edge i triggers E_1^i and edge j triggers E_2^j simultaneously), it is impossible that E_1^i, E_2^i occur for the same edge simultaneously.

System (13) with the above event-triggered algorithm can be represented as the following hybrid system with state (θ, α) such that the continuous evolution of the system obeys

$$\dot{\boldsymbol{\theta}} = \boldsymbol{\omega}^{\alpha} (\mathbf{1}_n - \kappa B \sin(B^T \boldsymbol{\theta})), \quad \dot{\boldsymbol{\alpha}} = 0,$$
 (16)

where ω^{α} is a diagonal matrix whose diagonal elements are $\omega_1^{\alpha} = \omega_h$ and $\omega_i^{\alpha} = \omega_i + \alpha_i$. If there is a link which meets the jump condition, the following discrete transition occurs

$$\boldsymbol{\theta}^+ = \boldsymbol{\theta}, \quad \alpha_i^+ = \omega^* - (\omega_i + \alpha_i).$$
 (17)

Proposition 4 There is a lower bound on the inter-triggering times of the solutions to hybrid system (16)-(17) with Assumptions 2-4. Moreover, the set $S' \subset S$, with S' in (6) and S in (5), is forward invariant for system (16)-(17).

Proof: [Proof sketch] Since at the switches the state θ stays unchanged, we take a similar Lyapunov function as in the proof of Proposition 1. Then we refer to the definitions of the events to prove that the set S' is forward invariant for (16)-(17). We discuss the reason behind non-zeno behavior of the system based on the design of the events. \square

Proposition 5 Under Assumptions 2-4, a star network with the dynamics as in (16)-(17) with the event-triggered Algorithm 1 achieves frequency synchronization.

Proof: [Proof sketch] We argue that there exists a time T at which all exogenous frequencies are either updated or will stay unchanged. Then, we define $z = B^T \dot{\theta}$ and take V = $z^T M^{-1} z$ with $M = \omega_h \mathbf{1}_{m \times m} + (\omega_i^*) I_m$ where ω_i^* denotes the frequency of node i after time T. We then continue with a similar argument as in the proof of Proposition 3. \square

V. SIMULATION RESULTS

This section presents simulation results for a network of four oscillators over a star and a line graph topology. The initial condition for the oscillators is set to $\theta(0) =$ $\left[\frac{\pi}{4}, \frac{\pi}{10}, \frac{\pi}{2}, \frac{\pi}{5}\right]$. We simulate both star and line networks for two sets of exogenous frequencies $\omega = [20, 3, 2, 1]$ and $\bar{\omega} = [1, 10, 5, 6]$. For the star graph node 1 coincides with the hub and for the line graph node 1 and 4 are terminal nodes. Table V shows the exact value of λ_{\min} for each of the cases (the incidence matrix for the star graph is denoted by B_s and for the line graph with B_ℓ), together with the bound obtained based on (12) and a sufficient bound for κ . The latter is calculated using the exact value of λ_{\min} reported in the second column of the table. As shown, the bound of κ with $\bar{\omega}$, where the hub frequency is minimum, is smaller than ω for both star and line graphs (see Section III-A).

| Choice | $\lambda_{ m min}$ | Estimation | κ |
|---------------------------------------------|--------------------|------------|----------|
| | | in (12) | |
| $B_s^T \boldsymbol{\omega} B_s$ | 1.42 | 1 | 13.4 |
| $B_s^T \bar{\boldsymbol{\omega}} B_s$ | 5.36 | 4 | 1.68 |
| $B_{\ell}^T \boldsymbol{\omega} B_{\ell}$ | 1.64 | 0.58 | 10.36 |
| $B_{\ell}^T ar{oldsymbol{\omega}} B_{\ell}$ | 1.64 | 0.58 | 5.48 |
| Table 1 | | | |

Figure 3 (Fig. 4) shows the relative phases and nodal frequencies for two sets of exogenous frequencies ω and $\bar{\omega}$ for a star (line) graph. We used $\kappa = 5$ for all four cases. As shown in Figure 4, the line graph also achieves frequency synchronization with a κ smaller than the sufficient bound obtained in Table V. In all cases, relative phases converge to a non-zero value and all nodal frequencies reach a consensus.

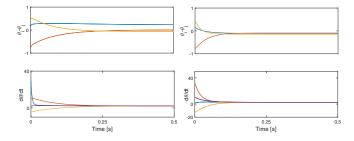


Fig. 3. A star graph with 4 nodes and two sets of exogenous frequencies ω (left) and $\bar{\omega}$ (right).

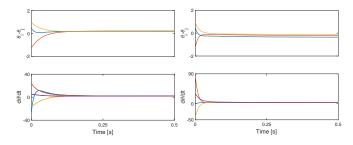


Fig. 4. A line graph with 4 nodes and two sets of exogenous frequencies ω (left) and $\bar{\omega}$ (right).

To simulate the results of the event-triggered algorithm, we first take a star graph with 4 nodes with the same initial conditions as the above examples. We set $\omega = [20, 18, 16, 6]$ and $\kappa = 1.1$. The results is shown in Figure 5-(1). As shown the frequencies de-synchronize and the relative phases are unbounded. For the same network, we use the event-triggered control with Algorithm 1, and set $\Delta = 1.1$, $\eta = \frac{\pi}{2} - \frac{\pi}{10}$, and $\varepsilon = \frac{\pi}{10}$. The results are shown in Figure 5-(2). As shown the oscillators synchronize.

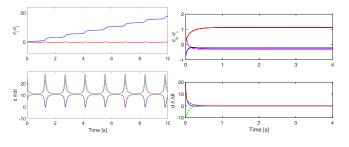


Fig. 5. A star graph with (1) frequency de-synchronization (left) and (2) event-triggered controller (right).

VI. CONCLUSIONS

This paper has studied the synchronization of a finite number of Kuramoto oscillators in a tree network where the coupling strength of each link between every two oscillators in each direction is weighted by a common coefficient and the exogenous frequency of its corresponding source oscillator. We have driven a sufficient condition for the common coupling strength and showed its dependency on both exogenous frequencies and graph structure. We have also provided an example of the application of the obtained sufficient bound to achieve frequency synchronization in a star network for which the value of κ was given. Future avenues include allowing zero and time-varying exogenous frequencies, and extending the event-triggered algorithm for a more general class of graphs.

REFERENCES

- N. M. M. Abreu. Old and new results on algebraic connectivity of graphs. SIAM Journ. Matrix Anal. Appl, 423:53–73, 2006.
- [2] N. Chopra and M.W. Spong. On exponential synchronization of Kuramoto oscillators. *IEEE transactions on Automatic Control*, 54(2):353–357, 2009.
- [3] D. Cumin and C.P. Unsworth. Generalising the Kuramoto model for the study of neuronal synchronisation in the brain. *Physica D: Nonlinear Phenomena*, 226(2):181–196, 2007.
- [4] D.V. Dimarogonas, E. Frazzoli, and K.H. Johansson. Distributed event-triggered control for multi-agent systems. *IEEE Transactions* on Automatic Control, 57(5):1291–1297, 2012.
- [5] F. Dörfler and F. Bullo. On the critical coupling for Kuramoto oscillators. SIAM Journal on Applied Dynamical Systems, 10(3):1070– 1099, 2011.
- [6] C. Favaretto, A. Cenedese, and F. Pasqualetti. Cluster synchronization in networks of Kuramoto oscillators. *IFAC-PapersOnLine*, 50(1):2433–2438, 2017.
- [7] A. Franci, A. Chaillet, and W. Pasillas-Lépine. Phase-locking between Kuramoto oscillators: robustness to time-varying natural frequencies. In *Decision and Control (CDC), 2010 49th IEEE Conference on*, pages 1587–1592. IEEE, 2010.
- [8] R. A. Horn and C. R. Johnson. *Matrix Analysis*. Cambridge University Press, 1990.
- [9] A. Jadbabaie, N. Motee, and M. Barahona. On the stability of the Kuramoto model of coupled nonlinear oscillators. In *Proceedings of the American Control Conference*, volume 5, pages 4296–4301. IEEE, 2004.
- [10] M. Jafarian. Robust consensus of unicycles using ternary and hybrid controllers. *International Journal of Robust and Nonlinear Control*, 27(17):4013–4034, 2017.
- [11] M. Jafarian, E. Vos, C. De Persis, J. Scherpen, and A. J. van der Schaft. Disturbance rejection in formation keeping control of nonholonomic wheeled robots. *International Journal of Robust and Nonlinear Control*, 26(15):3344–3362, 2016.
- [12] C.R. Johnson. A gersgorin-type lower bound for the smallest singular value. *Linear Algebra and its Applications*, 112:1–7, 1989.
- [13] Y. Kuramoto. Chemical oscillations, waves, and turbulence, volume 19. Springer Science & Business Media, 2012.
- [14] H. Markram, A. Gupta, A. Uziel, Y. Wang, and M. Tsodyks. Information processing with frequency-dependent synaptic connections. *Neurobiology of learning and memory*, 70(1-2):101–112, 1998.
- [15] M. Mesbahi and M. Egerstedt. Graph theoretic methods in multiagent networks. Princeton University Press, 2010.
- [16] A.V. Proskurnikov and M. Cao. Synchronization of pulse-coupled oscillators and clocks under minimal connectivity assumptions. *IEEE Transactions on Automatic Control*, 62(11):5873–5879, 2017.
- [17] P. Sacre and R. Sepulchre. Sensitivity analysis of oscillator models in the space of phase-response curves: Oscillators as open systems. *IEEE Control Systems*, 34(2):50–74, 2014.
- [18] E.D. Sontag. Structure and stability of certain chemical networks and applications to the kinetic proofreading model of t-cell receptor signal transduction. *IEEE Transactions on Automatic Control*, 46(7):1028– 1047, 2001.
- [19] C.J. Stam, P. Tewarie, E. Van Dellen, E.C.W. Van Straaten, A. Hillebrand, and P. Van Mieghem. The trees and the forest: characterization of complex brain networks with minimum spanning trees. *International Journal of Psychophysiology*, 92(3):129–138, 2014.
- [20] E. Steur, I. Tyukin, and H. Nijmeijer. Semi-passivity and synchronization of diffusively coupled neuronal oscillators. *Physica D: Nonlinear Phenomena*, 238(21):2119–2128, 2009.
- [21] S.H. Strogatz. From Kuramoto to Crawford: exploring the onset of synchronization in populations of coupled oscillators. *Physica D: Nonlinear Phenomena*, 143(1-4):1–20, 2000.
- [22] C. Xu, Y. Sun, J. Gao, T. Qiu, Z. Zheng, and S. Guan. Synchronization of phase oscillators with frequency-weighted coupling. *Scientific reports*, 6, 2016.